8501/8503* 1/4"-3"

Bronze Ball Valve
Two Piece
Standard Port (1"-3") Full Port (1/4"-3/4")
600 W0G/150 SWP (1)
Threaded Ends
Blow-Out Proof Stem
MSS SP-110

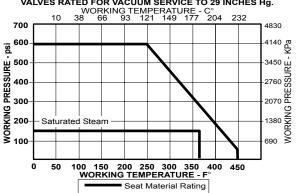
MATERIALS LIST

IVIA I ENIALS LIST											
ITEM	PART	MATERIALS	ASTM SPEC.								
1	Body	Cast Bronze	B584								
2	Tailpiaga	Brass	B283								
	Tailpiece	Cast Bronze (1 1/4" & up)	B584								
3	Ball	Brass w/Hard Chrome Plating	B16								
		316 Stainless Steel (2)	A276								
4	Seat	RPTFE, 15% Glass Filled									
5	Stem	Brass	B16								
	Stern	316 Stainless Steel (2)	A276								
6	Thrust Washer	RPTFE, 25% Glass Filled									
7	Packing	PTFE									
8	Packing Nut	Brass	B16								
9	Handle	Steel w/Zinc Plating	Commercial								
10	Hand Grip	Vinyl									
11	Handle Nut	Steel w/Zinc Plating	Commercial								

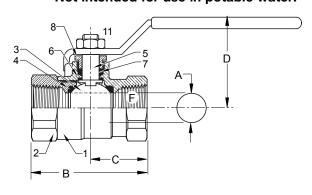
(1) Hammond Valve recommends the use of Stainless steel ball and stem for steam applications. Please consult factory for more information.

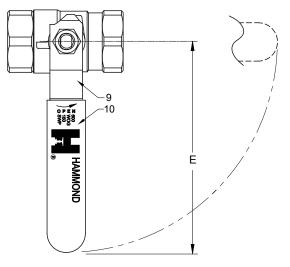
(2) Stem is stainless for 8503 and 2-1/2"-3" 8501

PRESSURE - TEMPERATURE DATA LVES RATED FOR VACUUM SERVICE TO 29 INCHES Hg.



*Not intended for use in potable water.





DIMENSIONS

	UNITS	1/4" DN6	3/8" DN10	1/2" DN15	3/4" DN20	1" DN25	1-1/4" DN32	1-1/2" DN40	2" DN50	2-1/2" DN65	3" DN80
A (DIA)	INCHES	0.38	0.38	0.50	0.76	0.88	1.06	1.31	1.56	2.00	2.31
	mm	10	10	13	19	22	27	33	40	51	59
В	INCHES	1.86	1.86	2.19	2.59	3.17	3.50	3.96	4.30	5.56	6.20
	mm	46	46	54	66	78	86	97	105	136	152
С	INCHES	1.00	1.00	1.10	1.30	1.58	1.74	1.97	2.15	2.79	3.10
	mm	25	25	27	32	39	43	48	53	68	76
D	INCHES	1.78	1.81	1.91	2.08	2.25	2.66	2.84	3.00	3.47	3.90
	mm	44	44	47	51	55	65	70	74	85	96
Е	INCHES	3.81	3.81	3.81	4.56	4.56	6.31	6.31	7.19	7.19	7.19
	mm	93	93	93	112	112	155	155	176	176	176
F	THREAD Size	1/4" NPT	3/8"NPT	1/2" NPT	3/4" NPT	1"NPT	1-1/4" NPT	1-1/2" NPT	2" NPT	2-1/2" NPT	3" NPT
Cv	, in the second	7	7	13	30	38	61	87	121	228	305

Note: DN (Diameter Nominal) = Metric equivalent size.

The information presented on this sheet is correct at time of publication. Hammond Valve reserves the right to change design and/or materials without notice. For our Installation, Operation and Maintenance Manual and the most current product information go to www.hammondvalve.com. Hammond Valve is a registered trademark of Milwaukee Valve.

A State of California Prop 65 WARNING: Cancer and Reproductive Harm. For more information visit www.p65warnings.ca.gov.



OPTIONS

THE INSULATOR/MS® Extension Handle

The **THE INSULATOR/MS**® extension handle is designed to prevent condensation and other extraneous moisture from entering the

insulated piping system, while also minimizing thermal energy loss from the system via metal extension tubes, levers, and similar parts.

The design incorporates a unique memory stop feature that requires no disassembly or removal of the handle to engage and make adjustments.



steel material for additional strength and

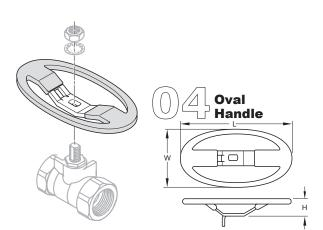
Stainless Steel Handle

corrosion resistance.

The "08" handle option adds a 316 stainless steel handle and nut to a standard bronze ball valve. This option is intended for harsh environments like areas subject to salt water spray, high humidity, cleaning chemicals, etc.

Extension Handle with Memory Stop

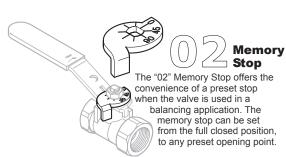
The "09" stem extension is all-metallic with an adjustable memory stop. This option is designed for installations where pipe insulation would make standard handles inoperable. The adjustable memory stop allows the valve opening to be limited to a preset position. This option can be ordered with or without the memory stop.



Oval handles can also prevent accidental valve operations, since they have less projection than a lever handle, and require more turning force to operate. OSHA requires the use of oval handles in many installations for safety reasons.



and effective design. This option is designed for installations where pipe insulation would make standard handles inoperable. The external plastic shield helps to keep the insulation away from the stem extension, providing years of trouble free operation.





) | Tee | Handle

Tee handles offer the same installation space savings as oval handles, with a slightly shorter end to end dimension. Tee handles require more handle force to operate, so accidental openings can be reduced.

The information presented on this sheet is correct at time of publication. Hammond Valve reserves the right to change design and/or materials without notice. For our Installation, Operation and Maintenance Manual and the most current product information go to www.hammondvalve.com. Hammond Valve is a registered trademark of Milwaukee Valve.

\(\hat{\text{N}} \) State of California Prop 65 **WARNING:** Cancer and Reproductive Harm. For more information visit www.p65warnings.ca.gov.

2 1/4" Height