8501H/8511H* 1/2"-3/4"

Bronze Ball Valve
Two Piece
Full Port
Threaded x 3/4" Hose End (8501H)
Solder x 3/4" Hose End (8511H)
Dust Cap and Chain
Blow-Out Proof Stem
MSS SP-110

M	۸	TE	D	IΛ	ıe	1	IST	
 VI.	_		п	-		_		

IVIA I ENIALS LIST							
ITEM	PART	MATERIALS	ASTM SPEC.				
1	Body	Bronze	B584				
2	Tailpiece	Brass	B16				
3	Ball	Brass w/Hard Chrome Plating	B16				
4	Seat	RPTFE, 15% Glass Filled					
5	Stem	Brass	B16				
6	Thrust Washer	RPTFE, 25% Glass Filled					
7	Packing	PTFE					
8	Packing Nut	Brass	B16				
9	Handle	Steel w/Zinc Plating	Commercial				
10	Hand Grip	Vinyl					
11	Handle Nut	Steel w/Zinc Plating	Commercial				
12	Dust Cap	Polyproplyene					
13	Gasket	EPDM					
14	Chain	Brass Bead					

NOTE: Pressure / Temperature ratings shown are for valve only. Hose side pressure and temperature limit is based on connected hose and is the users responsibility.

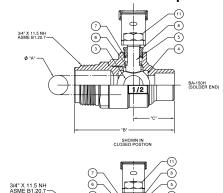
Do not pressurize cap. Pressure not to exceed 40 psi.

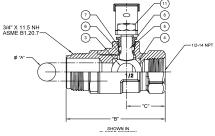
DIMENSIONS

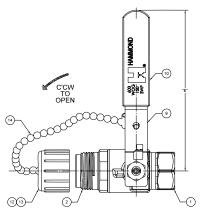
	UNITS	1/2" DN15	3/4" DN20
ØA	INCHES	0.50	0.76
ØA	mm	13	19
В	INCHES	2.70	2.90
(8501H)	mm	69	74
B'	INCHES	2.55	3.05
(8511H)	mm	65	78
С	INCHES	1.10	1.30
(8501H)	mm	28	33
C,	INCHES	1.10	1.45
(8511H)	mm	28	37
D	INCHES	1.88	2.14
	mm	48	54
F	INCHES	3.81	4.62
	mm	97	117
F	THREADED INLET	NPT	NPT
Cv		13	30

Note: DN (Diameter Nominal) = Metric equivalent size.

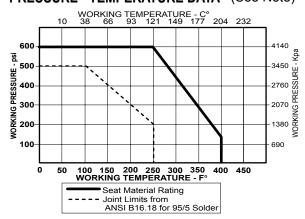
*Not intended for use in potable water.







PRESSURE - TEMPERATURE DATA (See Note)



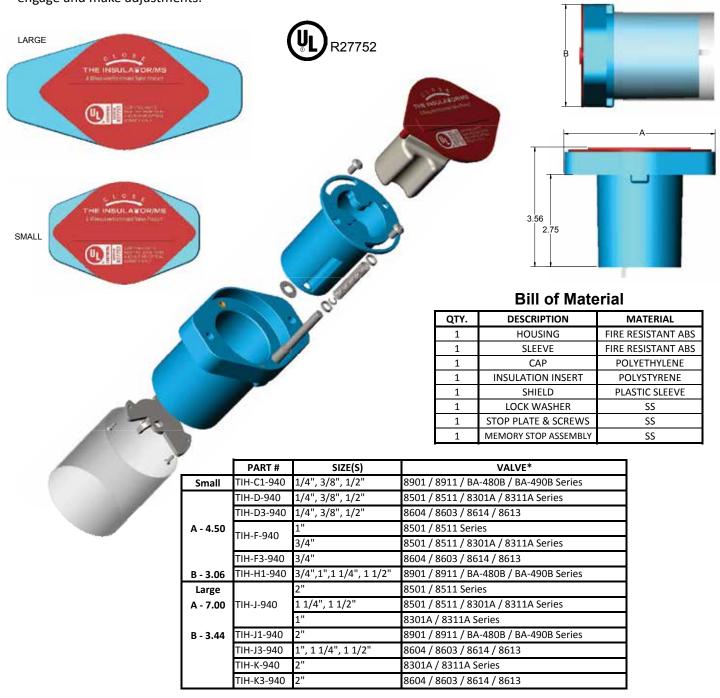
The information presented on this sheet is correct at time of publication. Hammond Valve reserves the right to change design and/or materials without notice. For our Installation, Operation and Maintenance Manual and the most current product information go to www.hammondvalve.com. Hammond Valve is a registered trademark of Milwaukee Valve.

A State of California Prop 65 WARNING: Cancer and Reproductive Harm. For more information visit www.p65warnings.ca.gov.

THE INSULATOR/MS® Bronze & Brass Ball Valves

Hammond Valve's insulated extension handle is designed to prevent condensation and other extraneous moisture from entering your insulated piping system, while also minimizing thermal energy loss from the system via metal extension tubes, levers, and similar parts.

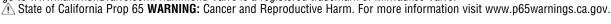
Our handle design incorporates a unique memory stop feature that requires no disassembly or removal of the handle to engage and make adjustments.



To order factory assembled to the valve suffix 16

TIH handle is rated to 275°F. Installation of Solder end valves with the TIH installed: slide the plastic sleeve up to avoid contact with the valve body, wrap the TIH handle with a damp cloth to protect and draw heat away while directing the flame away from the center of the valve during heating. *Will fit our equivalent Ultrapure Low Lead Valves.

The information presented on this sheet is correct at time of publication. Hammond Valve reserves the right to change design and/or materials without notice. For our Installation, Operation and Maintenance Manual and the most current product information go to www.hammondvalve.com. Hammond Valve is a registered trademark of Milwaukee Valve.



BV-36

