8511/8513* %"-3"

Bronze Ball Valve
Two Piece
Standard Port (1"-3") Full Port (3/8"-3/4")
600 WOG
Solder Ends
Blow-Out Proof Stem
MSS SP-110

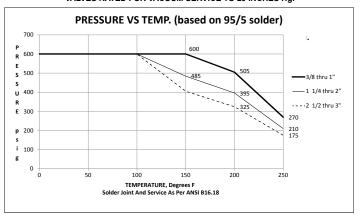
*Not intended for use in potable water.

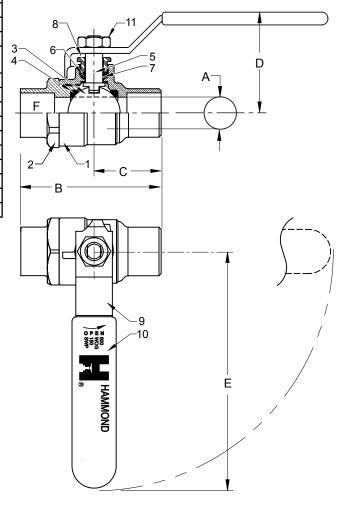
MATERIALS LIS	Τ
----------------------	---

ITEM	PART	MATERIALS	ASTM SPEC.	
1	Body	Cast Bronze	B584	
2	Tailpiece	Brass	B283	
	ralipiece	Cast Bronze (1 1/4" & up)	B584	
3	Ball	Brass w/Hard Chrome Plating	B16	
		316 Stainless Steel (1)	A276	
4	Seat	RPTFE, 15% Glass Filled		
5	Stem	Brass	B16	
	Sterri	316 Stainless Steel (1)	A276	
6	Thrust Washer	RPTFE, 25% Glass Filled		
7	Packing	PTFE		
8	Packing Nut	Brass	B16	
9	Handle	Steel w/Zinc Plating	Commercial	
10	Hand Grip	Vinyl		
11	Handle Nut	Steel w/Zinc Plating	Commercial	

⁽¹⁾ Stem is stainless for 8513 and 2-1/2"-3" 8511.

PRESSURE - TEMPERATURE DATA VALVES RATED FOR VACUUM SERVICE TO 29 INCHES Hg.



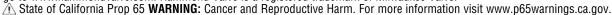


DIMENSIONS

	UNITS	3/8" DN10	1/2" DN15	3/4" DN20	1" DN25	1-1/4" DN32	1-1/2" DN40	2" DN50	2-1/2" DN65	3" DN80
A (DIA)	INCHES	0.38	0.50	0.76	0.88	1.06	1.31	1.56	2.00	2.31
	mm	10	13	19	22	27	33	40	51	59
В	INCHES	2.05	2.39	3.17	3.71	4.54	5.00	6.25	7.34	8.16
	mm	52	61	81	91	111	123	153	180	200
С	INCHES	0.90	1.07	1.50	1.76	2.27	2.50	3.13	3.67	4.07
	mm	22	26	38	43	56	61	77	90	100
D	INCHES	1.80	1.89	2.13	2.29	2.67	2.85	3.02	3.47	3.88
	mm	44	46	52	56	65	70	74	85	95
	INCHES	3.81	3.81	4.56	4.56	6.31	6.31	7.19	7.19	7.19
E	mm	97	97	116	116	160	160	183	183	183
F	TUBE Size	0.51	0.63	0.88	1.13	1.38	1.63	2.13	2.63	3.13
Cv		7	13	35	38	61	87	121	228	305

Note: DN (Diameter Nominal) = Metric equivalent size.

The information presented on this sheet is correct at time of publication. Hammond Valve reserves the right to change design and/or materials without notice. For our Installation, Operation and Maintenance Manual and the most current product information go to www.hammondvalve.com. Hammond Valve is a registered trademark of Milwaukee Valve.





OPTIONS

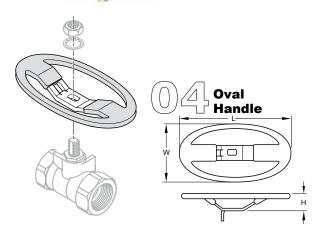
TIH THE INSULATOR/MS® Extension Handle

The **THE INSULATOR/MS**® extension handle is designed to prevent condensation and other extraneous moisture from entering the insulated piping system, while also minimizing thermal energy loss from the system via metal extension tubes, levers, and similar parts.

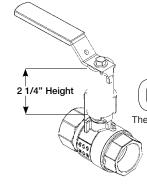
The design incorporates a unique memory stop feature that requires no disassembly or removal of the handle to engage and make adjustments.

Device The "07" Locking Handle offers the end user the security of a pad lockable handle. The handle can be locked in either the full open position, or full closed by adding a standard padlock. The locking handle design will accommodate a standard 5/16' pad-lock or other types of valve lockouts. The handle and locking device are also manufactured of stainless steel material for additional strength and corrosion resistance

Locking



Oval handles can also prevent accidental valve operations, since they have less projection than a lever handle, and require more turning force to operate. OSHA requires the use of oval handles in many installations for safety reasons.



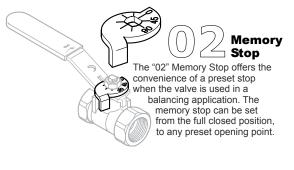
Stainless Steel Handle

The "08" handle option adds a 316 stainless steel handle and nut to a standard bronze ball valve. This option is intended for harsh environments like areas subject to salt water spray, high humidity, cleaning chemicals, etc.

Extension Handle with Memory Stop

The "09" stem extension is all-metallic with an adjustable memory stop. This option is designed for installations where pipe insulation would make standard handles inoperable. The adjustable memory stop allows the valve opening to be limited to a preset position. This option can be ordered with or without the memory stop.







Tee Handle

Tee handles offer the same installation space savings as oval handles, with a slightly shorter end to end dimension. Tee handles require more handle force to operate, so accidental openings can be reduced.

The information presented on this sheet is correct at time of publication. Hammond Valve reserves the right to change design and/or materials without notice. For our Installation, Operation and Maintenance Manual and the most current product information go to www.hammondvalve.com. Hammond Valve is a registered trademark of Milwaukee Valve.

A State of California Prop 65 WARNING: Cancer and Reproductive Harm. For more information visit www.p65warnings.ca.gov.

