

P8311A/8313A %"-2"

Bronze Ball Valve For Potable Water Two Piece Full Port 600 psiq WOG **Solder Ends Blow-Out Proof Stem**

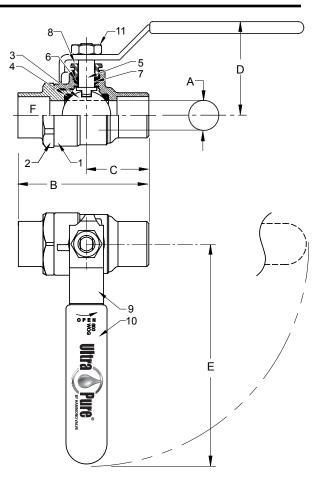


Dimensions and Workmanship Conform to MSS SP-110

MAT	ERIA	LS LIS	Т
-----	------	--------	---

ITEM	PART	MATERIALS	ASTM SPEC.	
1	Body	Cast Bronze	B584 C89833	
2	Tailpiece	Cast Bronze	B584 C89833	
3	Ball	Brass w/Hard Chrome Plating	B283 C27450	
	Dall	316 Stainless Steel (1)	A276 S31600	
4	Seat	RPTFE, 15% Glass Filled	Commercial	
		Brass	B21 C46400	
5	Stem	316 Stainless Steel (1)	A276 S31600	
6	Thrust Washer	RPTFE, 25% Glass Filled	Commercial	
7	Packing	PTFE	Commercial	
8	Packing Nut	Brass	B16 C36000	
9	Handle	Steel w/Zinc Plating	Commercial	
10	Handle Grip	Vinyl	Commercial	
11	Handle Nut	Steel w/Zinc Plating	Commercial	

⁽¹⁾ Ball and stem are stainless for UP8313A



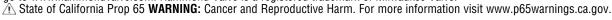
DIMENSIONS

	UNITS	3/8" DN15	1/2" DN15	3/4" DN20	1" DM25	1-1/4" DM32	1-1/2" DN40	2" DN50
A (DIA)	INCHES	0.38	0.50	0.76	1.06	1.31	1.56	2.00
	mm	10	13	19	27	32	40	51
В	INCHES	2.17	2.39	3.17	3.75	5.00	6.00	6.75
	mm	55	61	81	95	127	152	172
С	INCHES	.90	1.07	1.50	1.79	2.49	3.00	3.37
	mm	22	27	38	46	63	76	86
D	INCHES	1.81	1.87	2.19	2.67	2.82	2.99	3.51
	mm	44	46	56	68	72	76	89
Е	INCHES	3.81	3.80	4.56	6.31	6.31	6.31	7.19
	mm	97	97	116	160	160	160	183
F	TUBE Sizeø	0.51	0.63	0.88	1.13	1.38	1.63	2.13
Cv		7	15	35	60	110	185	360

Note: DN (Diameter Nominal) = Metric equivalent size.

Note: Lead free refers to the wetted surface of the pipe, fittings and fixtures in potable water systems that have a weighted average lead content ≤0.25%. Source: California Health and Safety Code (116875).

The information presented on this sheet is correct at time of publication. Hammond Valve reserves the right to change design and/or materials without notice. For our Installation, Operation and Maintenance Manual and the most current product information go to www.hammondvalve.com. Hammond Valve is a registered trademark of Milwaukee Valve.





OPTIONS

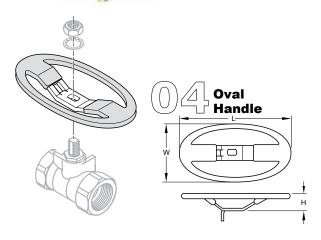
TIH THE INSULATOR/MS® Extension Handle

The **THE INSULATOR/MS**® extension handle is designed to prevent condensation and other extraneous moisture from entering the insulated piping system, while also minimizing thermal energy loss from the system via metal extension tubes, levers, and similar parts.

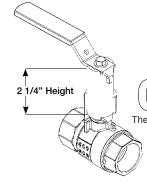
The design incorporates a unique memory stop feature that requires no disassembly or removal of the handle to engage and make adjustments.

Device The "07" Locking Handle offers the end user the security of a pad lockable handle. The handle can be locked in either the full open position, or full closed by adding a standard padlock. The locking handle design will accommodate a standard 5/16' pad-lock or other types of valve lockouts. The handle and locking device are also manufactured of stainless steel material for additional strength and corrosion resistance

Locking



Oval handles can also prevent accidental valve operations, since they have less projection than a lever handle, and require more turning force to operate. OSHA requires the use of oval handles in many installations for safety reasons.



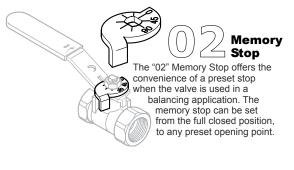
Stainless Steel Handle

The "08" handle option adds a 316 stainless steel handle and nut to a standard bronze ball valve. This option is intended for harsh environments like areas subject to salt water spray, high humidity, cleaning chemicals, etc.

Extension Handle with Memory Stop

The "09" stem extension is all-metallic with an adjustable memory stop. This option is designed for installations where pipe insulation would make standard handles inoperable. The adjustable memory stop allows the valve opening to be limited to a preset position. This option can be ordered with or without the memory stop.







Tee Handle

Tee handles offer the same installation space savings as oval handles, with a slightly shorter end to end dimension. Tee handles require more handle force to operate, so accidental openings can be reduced.

The information presented on this sheet is correct at time of publication. Hammond Valve reserves the right to change design and/or materials without notice. For our Installation, Operation and Maintenance Manual and the most current product information go to www.hammondvalve.com. Hammond Valve is a registered trademark of Milwaukee Valve.

A State of California Prop 65 WARNING: Cancer and Reproductive Harm. For more information visit www.p65warnings.ca.gov.

