



## UP8501/8503 P2\* ½"-3"

**Bronze Ball Valve For Potable Water Two Piece** 

Standard Port (1" - 3") Full Port (1/2" - 3/4") 200 psig @ 250°F†

**Press x Press Ends** 

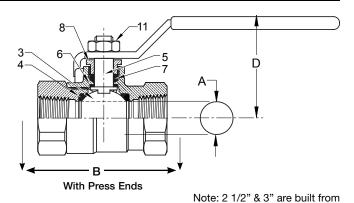
**Press x Threaded Ends Available (Consult Factory)** 

**Blow-Out Proof Stem** 

**Dimensions and Workmanship Conform to MSS SP-110** 

MATERIAL LIST										
ITEM	PART	MATERIAL	ASTM SPEC							
1	Body	Cast Bronze	B584 C89833							
2	Tailpiece	Cast Bronze	B584 C89833							
3	Ball	Brass w/Hard Chrome Plating	B283 C27450							
	Dall	316 Stainless Steel (1)	A276 S31600							
4	Seat	RPTFE, 15% Glass filled								
5	Stem	Brass	B21 C46400 H02							
		316 Stainless Steel (1)	A276 S31600							
6	Thrust Washer	RPTFE, 25% Glass Filled								
7	Packing	PTFE								
8	Packing Nut	Brass	B16 C36000							
9	Handle	Steel w/Zinc Plating	Commercial							
10	Handle Grip	Vinyl	Commercial							
11	Handle Nut	Steel w/Zinc Plating	Commercial							
12	Press Adapters	Brass Fitting w/EPDM O-Ring (1/2" - 2")	B283 C27450							
40	0.5:	Copper (2 1/2" - 3")	B88							
13	O-Ring	EPDM	ļ							
14	Backing Seal	Acetal								
15	Backing Ring	304 Stainless Steel A276								

<sup>(1)</sup> Ball and stem are stainless for UP8503 P2



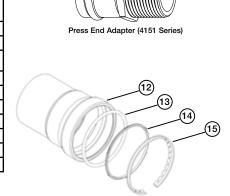
UP8511/UP8513 Valve Ultrá 🔷 Pure



	UNITS	1/2" DN15	3/4" DN20	1" DN25	1-1/4" DN32	1-1/2" DN40	2" DN50	2-1/2" DN65	3" DN80
Λ (DIA)	INCHES	0.50	0.76	0.88	1.07	1.32	1.57	2.00	2.31
A (DIA)	mm	13	19	22	27	33	40	51	59
STD	INCHES	0.87	0.98	0.98	1.02	1.42	1.58	1.80	2.10
Insertion	mm	22	25	25	26	36	40	46	53
В	INCHES	5.19	6.17	7.17	7.57	8.44	10.30	12.02	13.94
В	mm	132	157	182	192	214	262	305	354
	INCHES	1.91	2.32	2.68	2.82	3.00	3.36	3.47	3.88
D	mm	47	59	68	72	76	85	88	99
Е	INCHES	3.82	4.55	4.56	6.33	6.33	7.19	7.19	7.19
	mm	94	116	116	161	161	183	183	183

Note: DN (Diameter Nominal)=Metric equivalent size.

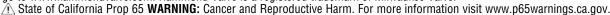
†Non-Shock



\*Both the valve and 4151 series press end adapters are tested and certified by IAPMO R & T to NSF/ANSI 61 and NSF/ANSI 372 for "Lead Free" compliance.

**Note:** Lead free refers to the wetted surface of the pipe, fittings and fixtures in potable water systems that have a weighted average lead content  $\leq$ 0.25%. Source: California Health and Safety Code (116875).

The information presented on this sheet is correct at time of publication. Hammond Valve reserves the right to change design and/or materials without notice. For our Installation, Operation and Maintenance Manual and the most current product information go to www.hammondvalve.com. Hammond Valve is a registered trademark of Milwaukee Valve.

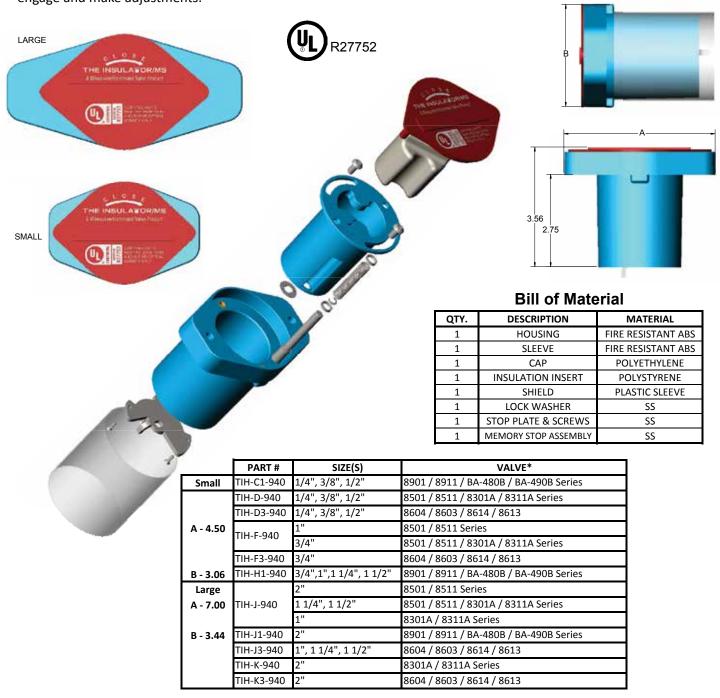




## THE INSULATOR/MS® Bronze & Brass Ball Valves

Hammond Valve's insulated extension handle is designed to prevent condensation and other extraneous moisture from entering your insulated piping system, while also minimizing thermal energy loss from the system via metal extension tubes, levers, and similar parts.

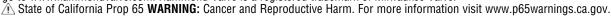
Our handle design incorporates a unique memory stop feature that requires no disassembly or removal of the handle to engage and make adjustments.



To order factory assembled to the valve suffix 16

TIH handle is rated to 275°F. Installation of Solder end valves with the TIH installed: slide the plastic sleeve up to avoid contact with the valve body, wrap the TIH handle with a damp cloth to protect and draw heat away while directing the flame away from the center of the valve during heating. \*Will fit our equivalent Ultrapure Low Lead Valves.

The information presented on this sheet is correct at time of publication. Hammond Valve reserves the right to change design and/or materials without notice. For our Installation, Operation and Maintenance Manual and the most current product information go to www.hammondvalve.com. Hammond Valve is a registered trademark of Milwaukee Valve.



**BV-36** 

